NEW YORK MIDDLE MARKET INDICATOR



NEW YORK GROWTH



Revenue Growth Employment Growth 2.5% 7.4% 4. /% 3.5% NEW YORK MIDDLE NEW YORK MIDDLE NEW YORK MIDDLE NEW YORK MIDDLE MARKET GROWTH MARKET GROWTH MARKET GROWTH MARKET GROWTH OVER THE PAST 12 MONTHS **OVER THE NEXT 12 OVER THE NEXT 12 OVER THE PAST 12** MONTHS MONTHS MONTHS 4.1% 7.2% 4% 3.2% Next 12 Months Past 12 Months Next 12 Months Past 12 Months National National National **National** Preparing for growth through capital investment New York companies confident in global economy Middle market companies in New York are sending a strong message that they are 61% poised to invest. LOCAL ECONOMY **GLOBAL ECONOMY** NATIONAL ECONOMY **76**[%] **52**[%] **69**[%] VS. NATIONAL MIDDLE MARKET 49% 72% 81% FOR MORE INFORMATION VISIT MIDDLEMARKETCENTER.ORG In Collaboration With

NATIONAL CENTER FOR THE MIDDLE MARKET





MEET NEW YORK STATE'S MIDDLE MARKET

New York's Middle Market Defined



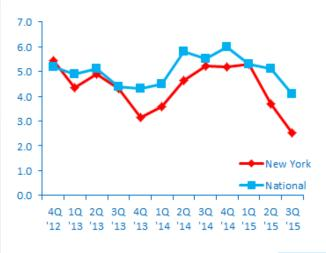
SOURCE: 2014 D&B DATA

NEW YORK MIDDLE **30** MARKET **INDICATOR**

NEW YORK GROWTH VS. NATIONAL

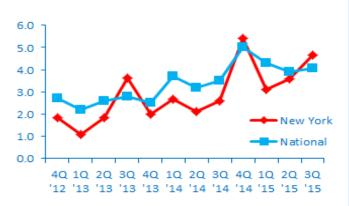


Revenue Growth next 12 months

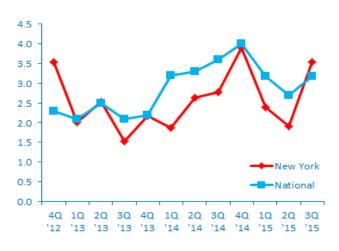


Employment Growth past 12 months

2015



Employment Growth next 12 months



FOR MORE INFORMATION VISIT MIDDLEMARKETCENTER.ORG

In Collaboration With



THE OHIO STATE UNIVERSITY FISHER COLLEGE OF BUSINESS



